QUALITROL: 141/148 & AKM 35600





Tested and certified for accurate notification of pressure change

- Wide array of options allow for perfect solution to almost any application
- Rugged designs withstand harsh environments
- Compact design is easy to install

Product Summary

Description Designed to provide operating control, limit or alarm functions for transformers and load tap changers. Contacts can be factory set or adjusted as needed. The snap-action switch automatically resets when pressure returns to pre-set conditions. Pressure and/or vacuum switches can be combined on a common manifold and protected by optional enclosure. Optional pressure indicators (dial gauges) are available on select models.

Application For pressure monitoring, operating control and alarm triggering on transformers, load tap changers and other related electrical apparatus.





Tested and certified to be reliable

- Reliable snap-action switch resets automatically no manual reset is required
- The single pole single throw (SPST) and single pole double throw (SPDT) switches are UL and CSA listed
- Repeatability of +/-5% or +/- 0.4 PSI (3 kPa) of the switch set points provides safe and reliable alarm functions
- AKM 35600 models have been verified to react in less than 15 milliseconds when pressure changes at a rate between 29 - 72.5 KPSI (20-50 MPa) per second past switch settings, for fast detection of pressure changes

Wide array of options allow for perfect solution to almost any application

- Optional indication dial is available on 141 and 148 models for accurate monitoring of pressure conditions
- Switches may be applied on systems using steam, air and other non-combustible gases
- Pressure settings can be factory-set and/or adjustable by equipment manufacturer on select models
- The high electrical rating of the snap-action switch often saves on the need for expensive relays
- AKM 35600 is available with 3 way lockable test valve for isolation of pressure switch during operation testing

Rugged designs withstand harsh environments

- For outdoor applications, select models come with a deep gasketed enclosure, rated at IP55 (NEMA 4)
- AKM 35600 comes standard with a weather proof case (IP55) for surviving in weather exposed installations
- AKM 35600 has passed life tests of 6 million cycles (switch actuations)

Compact design is easy to install

- Compact 146 series of switches mount in any orientation inside control panel as an integral component
- Electrical connection options include standard quick connect, screw or solder terminals for a variety of applications



Don't see what you need?

QUALITROL regularly creates models with special customer requirements. Contact your local sales representative or QUALITROL Application Engineer to review your special requirements.

QUALITROL_® Field Services

To further improve reliability, QUALITROL provides comprehensive education and on-site commissioning services, maintenance contracts and technical support to all customers worldwide. Emergency response is available on all products and services.

About QUALITROL

QUALITROL Company LLC manufactures substation and transformer monitoring and protection devices used by electric utilities and manufacturing companies. It is the global leader in sales and installations of transformer asset protection equipment, fault recorders and fault locators. Established in 1945, QUALITROL Company produces thousands of different types of products on demand, each customized to customers' unique requirements.



		FICATION	

Mechanical	Mounting	Center back vertical mounting
	Standard dial ranges (optional)	-10 to +10 PSI, other ranges available from factory
	Connection types	Screw terminals, flying leads
	Tank connection	1/4-18 NPT, 5/16" compression fitting
	Pressure relief device (141-005 only)	5 PSI
	Bleed valve (141-005 only)	1/4" ID tube hose barb
	Indication accuracy	+/- 2% of middle half of scale and +/- 3% over first and last quarter of scale
Dimensions	Dial diameter (where applicable)	3.5" (88.9 mm)
Materials	Dial case (optional)	Cold rolled steel, anodized aluminum
	Bezel and lens	One piece molded polycarbonate
Environmental	Std. operating temperatures	-20 to +165°F (-29 to +74°C)
	Enclosure (141-005 only)	Optional, rated up to IP55 (NEMA 4)
	Vibration resistance	Not affected when subjected to 60 Hz or whole multiples thereof
Electrical	Connection type	Flying leads, quick connects, sealed-weatherproof connectors, screw terminals
	Number of switches available	2
	Switch rating (AC)	15 A @ 125, 250, 480 VAC
	Switch rating (DC)	½ A @ 125 VDC, resistive
		1/4 A @ 250 VDC, resistive
	Switch type	SPDT
440 TEOUNION		

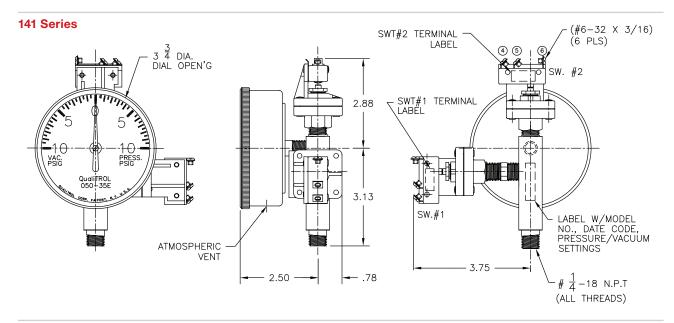
146 TECHNICAL SPECIFICATIONS

Mechanical	Mounting	Center back vertical mounting
	Tank connection	1/4-18 NPT (standard)
Materials	Pressure connection	Brass
	Housing and cover	Powder coated aluminium
Environmental	Std. operating temperatures	-20 to 165°F (-29 to 74°C)
	Enclosure	Optional, rated up to IP11 (NEMA 2)
	Vibration resistance	Not affected when subjected to 50 or 60 Hz or whole multiples thereof
Electrical	Connection type	Screw terminal (standard), other connections available through factory
	Number of switches available	1
	Switch rating (AC)	15 A @ 115, 250 VAC
	Switch rating (DC)	½ A @ 125 VDC, resistive
		1/4 A @ 250 VDC, resistive
	Switch type	SPDT

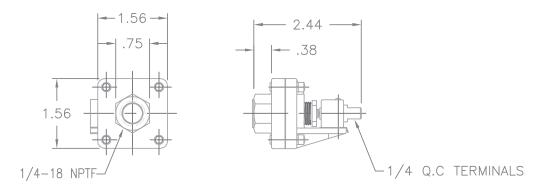


Mechanical	Mounting	Center back vertical mounting	
	Standard dial ranges (optional)	-10 to +10 PSI	
	Connection types	Screw terminals, flying leads	
	Tank connection	1/4-18 NPT, 5/16" compression fitting	
	Indication accuracy	+/- 2% of middle half of scale and +/- 3% over first and last quarters of scale	
Dimensions	Dial diameter (where applicable)	3.5" (88.9 mm)	
Materials	Dial case (optional)	Cold rolled steel, anodized aluminum	
	Bezel and lens	One piece molded polycarbonate	
Environmental	Std. operating temperatures	-40 to +180°F (-40 to +82°C)	
	Enclosure	Standard, IP11 (NEMA 2); IP55 (NEMA 4) optional	
	Vibration resistance	Not affected when subjected to 60 Hz or whole multiples there	
Electrical	Connection type	Flying leads (standard), quick connectors, sealed-weatherproof connectors	
	Number of switches available	1 or 2	
	Switch rating (AC)	15 A @ 125, 250, 480 VAC	
	Switch rating (DC)	½ A @ 125 VDC, resistive	
		1/4 A @ 250 VDC, resistive	
		7471 @ 200 120, 100,01110	
	Switch type	SPDT	
	Switch type TECHNICAL SPECIFICATIONS Mounting	SPDT Center back vertical mounting but also horizontal possible	
35600 & 47500 ⁻ ————————————————————————————————————	TECHNICAL SPECIFICATIONS Mounting	SPDT Center back vertical mounting but also horizontal possible for some models	
	TECHNICAL SPECIFICATIONS	SPDT Center back vertical mounting but also horizontal possible	
Mechanical	TECHNICAL SPECIFICATIONS Mounting	SPDT Center back vertical mounting but also horizontal possible for some models 1/4-18 NPT, 5/16" compression fitting, G3/8", M26 x 1.5 mm,	
Mechanical	Mounting Tank connection	Center back vertical mounting but also horizontal possible for some models 1/4-18 NPT, 5/16" compression fitting, G3/8", M26 x 1.5 mm, flange diameter 110 mm	
Mechanical	Mounting Tank connection Pressure connection	Center back vertical mounting but also horizontal possible for some models 1/4-18 NPT, 5/16" compression fitting, G3/8", M26 x 1.5 mm, flange diameter 110 mm Brass	
Mechanical	Mounting Tank connection Pressure connection Case	Center back vertical mounting but also horizontal possible for some models 1/4-18 NPT, 5/16" compression fitting, G3/8", M26 x 1.5 mm, flange diameter 110 mm Brass Cold rolled steel with ANSI #70 light gray coating	
Mechanical	Mounting Tank connection Pressure connection Case Housing and cover	Center back vertical mounting but also horizontal possible for some models 1/4-18 NPT, 5/16" compression fitting, G3/8", M26 x 1.5 mm, flange diameter 110 mm Brass Cold rolled steel with ANSI #70 light gray coating Powder coated aluminium	
Mechanical Materials	Mounting Tank connection Pressure connection Case Housing and cover Bellows	Center back vertical mounting but also horizontal possible for some models 1/4-18 NPT, 5/16" compression fitting, G3/8", M26 x 1.5 mm, flange diameter 110 mm Brass Cold rolled steel with ANSI #70 light gray coating Powder coated aluminium Phosphor bronze	
Mechanical Materials	Mounting Tank connection Pressure connection Case Housing and cover Bellows Actuator plate	Center back vertical mounting but also horizontal possible for some models 1/4-18 NPT, 5/16" compression fitting, G3/8", M26 x 1.5 mm, flange diameter 110 mm Brass Cold rolled steel with ANSI #70 light gray coating Powder coated aluminium Phosphor bronze Stainless steel	
Mechanical Materials Environmental	Mounting Tank connection Pressure connection Case Housing and cover Bellows Actuator plate Std. operating temperatures	Center back vertical mounting but also horizontal possible for some models 1/4-18 NPT, 5/16" compression fitting, G3/8", M26 x 1.5 mm, flange diameter 110 mm Brass Cold rolled steel with ANSI #70 light gray coating Powder coated aluminium Phosphor bronze Stainless steel -40 to 176°F (-40 to +80°C) Not affected when subjected to 50 or 60 Hz or whole	
	TECHNICAL SPECIFICATIONS Mounting Tank connection Pressure connection Case Housing and cover Bellows Actuator plate Std. operating temperatures Vibration resistance	Center back vertical mounting but also horizontal possible for some models 1/4-18 NPT, 5/16" compression fitting, G3/8", M26 x 1.5 mm, flange diameter 110 mm Brass Cold rolled steel with ANSI #70 light gray coating Powder coated aluminium Phosphor bronze Stainless steel -40 to 176°F (-40 to +80°C) Not affected when subjected to 50 or 60 Hz or whole multiples thereof Screw terminal, flying leads, quick connectors.	
Mechanical Materials Environmental	Mounting Tank connection Pressure connection Case Housing and cover Bellows Actuator plate Std. operating temperatures Vibration resistance Connection type	Center back vertical mounting but also horizontal possible for some models 1/4-18 NPT, 5/16" compression fitting, G3/8", M26 x 1.5 mm flange diameter 110 mm Brass Cold rolled steel with ANSI #70 light gray coating Powder coated aluminium Phosphor bronze Stainless steel -40 to 176°F (-40 to +80°C) Not affected when subjected to 50 or 60 Hz or whole multiples thereof Screw terminal, flying leads, quick connectors, sealed-weatherproof connectors	

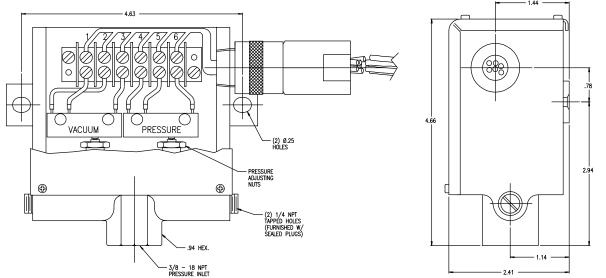




146 Series



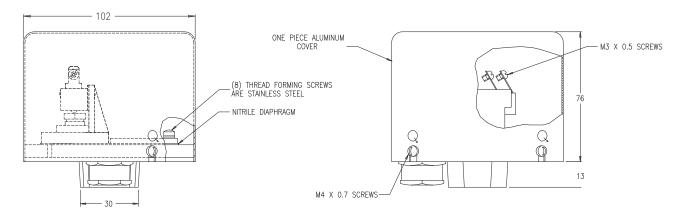
148 Series



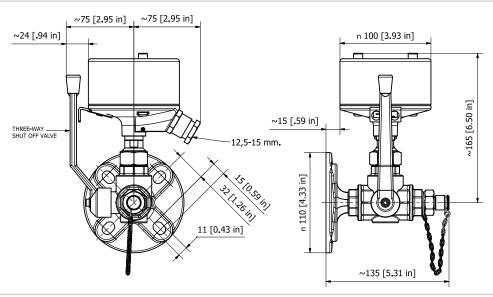




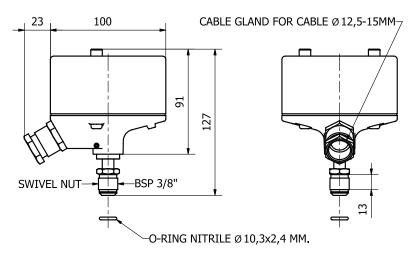
148 Series - Euro Style



35600 Series



47500 Series



©2008 QUALITROL® Company LLC, an ISO 9001 system certified company. All rights reserved. Information subject to change without notice. All trademarks are properties of their respective companies, as noted herein. AP-P05-01L-01E.

